

# Hose Fittings • Solvent Weld For Flexible PVC Hose

	Fipt = Fen HS = Hos	nale Hose Thread nale Iron Pipe Thread e Socket e Insert Barb		MHT = Male Hose Thread Mipt = Male Iron Pipe Thread Soc = IPS Solvent Weld Socket					
Part Number	Size	StdMstrDiscPkCtnCode	Price Each	Part Number	Size	Std Pk	Mstr Ctn	Disc Code	Price Each
Hose Coupling	9			Swivel Adapter Mipt x FHT Swivel w	ith Washer				
C-44	1/2	200 0 020	.93	AP-109	3/4	50	200	020	2.95
C-55	5/8	100 0 020	1.23	AP-112	1/2X3/4	50	200	020	2.95
C-66	3/4	100 0 020	2.35						
90° Ell MHT x Soc		[		Swivel Adapter FHT Swivel x FHT S					
				AP-110	3/4	50	200	020	2.95
EHP-007	3/4	50 0 020	2.62						
EHP-101	3/4X1/2	50 0 020	2.24	Female Adapter	•				
Hose Tee				FHT Swivel x HS wit					
	Swivel with Washer			F-64	3/4X1/2	100	0	020	2.28
				F-65	3/4X5/8	100	0	020	2.43
AP-101	3/4	50 0 020	4.54	F-66	3/4	100	0	020	2.51
				FHT Swivel x Soc					
(11)	Contraction of the Contraction			F-64-P	3/4X1/2	100	0	020	2.28
State				F-66-P	3/4	100	0	020	2.51
W- Hose Washer	100	W-101	Price	Male Adapter Mipt x HS					
Part Number	Size	Pk Ctn Code	Each	M-44	1/2X1/2	50	300	020	1.27
Washer Only			Lach	MHT x HS		_			
W-100	3/4	50 1500 020	.04	M-64	3/4X1/2	50	300	020	1.29
W-101	3/4	400 2400 020	1.21	M-65	3/4X5/8	50	200	020	2.06
				M-66	3/4	50	200	020	2.39
Swivel Adapte				MHT x Soc					
				M-64-P	3/4X1/2	50	200	020	1.27
Fipt x FHT Swivel	with Washer			M-66-P	3/4	50	200	020	2.39
AP-105	1/2X3/4	50 200 020	2.95						
AP-106	3/4	50 200 020	2.95						
	• Hos	e Fittings • For		olyethylene (.	580 I.D.) Hose				
1		Otal Mate Diag	Drico			044	N 4 - 4 -	Dies	Drico

Part Number	Size	Std Pk	Mstr Ctn	Disc Code	Price Each	Part Number	Size	Std Pk	Mstr Ctn	Disc Code	Price Each
Female Compre FHT x Poly Adapter	ssion Adapter with Insert Expander					Transition Tee Soc x Soc x Ins					
F-64B	3/4X1/2	50	600	020	2.06	1102-007	3/4	50	0	040	3.22
						1102-130	1X1/2	200	0	040	3.61
<b>Male Compress</b>	ion Adapter					1102-250	2X1-1/4	10	0	040	5.08
MHT x Poly Adapter	with Insert Expander 3/4X1/2	100	0	020	<b>لیستا</b> 1.58	Insert Coupling					
Hose Tee						1429-005A	1/2	200	0	140	.98
Ins x Ins x FHT Swiv	rel					Insert Male Ada	oter				<b>-</b>
AP-101B	1/2X3/4	50	0	020	3.54	Ins x Mipt					
						1436-005A	1/2	200	0	140	.82

Made in the U.S.A. NOT FOR DISTRIBUTION OF COMPRESSED AIR OR GAS Due to Material Cost Variations, Prices Subject to Change. Check On-line Catalog @ www.spearsmfg.com

Page 60



## Schedule 40 Fittings & Accessories • Hose Fittings • For 1/2" Polyethylene (.580 I.D.) Hose & Hose Adapters

	• Hos	e Fitt	tings	s • Fo	or 1/2" P	olyethylene (.5	580 I.D.) Hose				
Part Number	Size	Std Pk	Mstr Ctn	Disc Code	Price Each	Part Number	Size	Std Pk	Mstr Ctn	Disc Code	Price Each
Plug MHT						Hose Closure For 1/2" Poly Hose					$\infty$
HPL-6	3/4	100	600	020	2.06	S-HC-1	1/2	200	0	020	.91
<b>Cap</b> FHT with Washer											
AP-100	3/4	200	0	020	1.72						

# **Hose Adapters**

## For Solid Set Or Moveable Aluminum Systems

- = Female Iron Pipe Thread
- = Male Hose Thread
- Fipt = F MHT = M Mipt = M
- Mipt = Male Iron Pipe Thread Rebar = Accepts 1/2" Rebar

Part Number	Size	Std Pk	Mstr Ctn	Disc Code	Price Each
		IK	Our	Coue	Eacii
Cross					
MHT x MHT x Fipt x	мнт				┕┱┲┙
P-101	3/4X3/4X1/2X3/4	125	0	020	8.91
MHT x MHT x Fipt x	Mipt	-			
P-100	3/4	125	0	020	8.91
P-102	3/4X3/4X1/2X3/4	100	0	020	8.91
P-103	3/4X3/4X1/2X1/2	125	0	020	8.91
Rebar Cross					
MHT x MHT x Fipt x	Rebar				Ľ
PR-101	3/4X1/2	50	0	020	9.58
PR-103	3/4X3/4X1/2X1/2	50	0	020	9.58
					EL.
Rebar Ell					
MHT x Fipt x Rebar					
			-		
PR-100	3/4X1/2X1/2	100	0	020	5.04

### Schedule 40 Fittings & Accessories Irrigation Accessories & Sprinkler Accessories



## Irrigation Accessories

Spears® PVC Adapter System offers a unique method for expanding field irrigation systems that lends versatility and economy to your project. These adapters are designed to use 1/2", 5/8" or 3/4" vinyl hose, and the Rebar fittings and crosses accept a 1/2" or 3/4" sprinkler base. Transition to the existing system can be accomplished with any one of the threaded outlets offered.

New Installation — Spears<sup>®</sup> PVC Adapter System is designed with threaded or swivel thread connections which simplify the initial installation and minimize material, manpower and installation costs. Additional savings accrue through a reduction of the number of laterals required.

Improving Existing Systems — The Spears® Adapter System is ideal for updating existing systems because it readily adapts to aluminum or PVC mains and laterals. Expansion or refinement of the irrigation system is easily accomplished through the versatility afforded the user in the location of the new sprinkler heads.

	FHT = Fe Fipt = Fe MHT = M	ritish Standard Whitwort emale Hose Thread emale Iron Pipe Thread ale Hose Thread ale Iron Pipe Thread	h Thread	NFT Rebar Soc Spig	<ul> <li>National Fine</li> <li>Accepts 1/2"</li> <li>IPS Solvent</li> <li>Spigot</li> </ul>	Rebar	
Part Number	Size	StdMstrDiscPkCtnCode	Price Each	Part Number	Size		Disc Price Code Each
Hoos System D	ioor	_		Shrub Adapter (d	continued)		
Hose System R Soc x Mipt	1561			Soc x NFT PA2020-03	1/2X5/16	50 300	020 1.27
Soc x wipt				Soc x Fipt	1/2/0/10	50 500	020 1.27
RM-64	1/2	75 0 020	5.04	PA2020-02	1/2X1/8	50 300	020 1.27
RM-66	3/4	75 0 020	5.04	Soc x BSW	1/2/1/0		1.21
				PA2020-04	1/2X3/8	50 300	020 1.27
Hose System R	iser			17/12020 01			
Soc x MHT				Transition Nippl	<u>م</u>		<b></b>
	1			Mipt x MHT (1.790 Le			L
RM-66-H	3/4	75 0 020	5.04		iigiii)		
				N-1	3/4X3/4	50 300	020 1.35
Hose System R	iser			Mipt x Mipt (1.410 Le	ngth)		
Soc x Fipt				N-2	3/8X1/2	50 300	020 1.35
RF-64	1/2	75 0 020	6.28	Mipt x MHT (1.872 Le	ngth)		
RF-66	3/4	75         0         020           70         0         020	6.28	N-3	1/2X3/4	50 300	020 1.35
111-00	5/4	70 0 020	0.20	Mipt x Mipt Polyprop	ylene (1.480 Length)		
Trickle Irrigatio	n Hoy Con	-		N-4	3/4X1/2	50 300	020 1.35
-	ii nex cap						P
Fipt (Less Holes)				Pipe Support (90	° Clip to Body)		da
T-1	1/2	800 0 020	1.64	Without Nail Holes			L
			<u>ы</u>				
Shrub Adapter				PS4-90	1/2	750 0	.60
Fipt x NFT				With Nail Holes			
прехит		•		PS4-90N	1/2	750 0	020 .76
PA2010-01	1/2X10-32	50 300 020	1.27				f l
PA2010-03	1/2X5/16	50 300 020	1.27	Manifold Tee			
Fipt x Fipt				Spig x Soc x Mipt			
PA2010-02	1/2X1/8	50 300 020	1.27	170.010			5.00
Fipt x BSW	-			476-010	1	20 0	020 5.98
PA2010-04	1/2X3/8	50 300 020	1.27	March 1971			
			æ	Manifold Tee			
Shrub Adapter		6	$ \rightarrow $	Spig x Soc x Fipt			
Soc x NFT		L		477-010	1	25 0	020 5.98
				010-11-	1	20 0	020 0.90
PA2020-01	1/2X10-32	50 300 020	1.27				
				ccessories			
Part Number	Size	Std Mstr Disc Pk Ctn Code	Price Each	Part Number	Size		Disc Price Code Each
			- 6	Standard Sprink	ler Stand (continu	ed)	

# **Standard Sprinkler Stand**

Standard Sprinkler Stand Hose Socket Inlet x Hose Socket Outlet x IPS Riser Outlet	st?
Hose Socket Inlet x Hose Socket Outlet x IPS Riser Outlet	

#### Shown without adapters

ES-443 <sup>†</sup>	1/2X3/8	100	0	020	7.82
ES-444 <sup>†</sup>	1/2X1/2	100	0	020	7.82
ES-543*	5/8X1/2X3/8	75	0	020	9.08

NOT FOR DISTRIBUTION OF COMPRESSED AIR OR GAS

ES-544

ES-553

ES-554

ES-653

ES-654

ES-663

Hose Socket Inlet x Hose Socket Outlet x IPS Riser Outlet

5/8X1/2X1/2

5/8X3/8

5/8X1/2

3/4X5/8X3/8

3/4X5/8X1/2

3/4X3/8

75 0

75 0 020

75 0 020

75 0

75

75 0 020

0

020

020

020

Due to Material Cost Variations, Prices Subject to Change. Check On-line Catalog @ www.spearsmfg.com

11.59 Page 62

9.08

10.11

10.11

11.07

11.07

SPEARS

## Schedule 40 Fittings & Accessories Sprinkler Accessories

Part Number	Size	Std Pk	Mstr Ctn	Disc Code	Price Each
-------------	------	-----------	-------------	--------------	---------------

# Standard Sprinkler Stand (continued)

Hose Socket Inlet x Hose Socket Outlet x IPS Riser Outlet

ES-664\* 3/4X1/2 75 0 020 11.59 † Dual Connection — Hose Socket Inlets and Outlets accept 1/2" irrigation hose inside, and have 3/4" MHT on the outside.

\* Item assembled when ordered — by providing either the ES-443 or ES-444 and one (1) or two (2) F-60 FHT Adapters with the applicable hose Socket size. Check with your servicing Regional Distribution Center for delivery lead time.

## Easy Pull Sled

## Hose Socket Inlet x Hose Socket Outlet x IPS Riser Outlet



#### Shown without adapters

EP-443 <sup>†</sup>	1/2X3/8	20	0	020	18.93
EP-444 <sup>†</sup>	1/2	20	0	020	18.93
EP-543*	5/8X1/2X3/8	20	0	020	20.20
EP-544*	5/8X1/2X1/2	20	0	020	20.20
EP-553*	5/8X3/8	20	0	020	21.43
EP-554*	5/8X1/2	20	0	020	21.43
EP-653 <sup>*</sup>	3/4X5/8X3/8	20	0	020	21.71
EP-654*	3/4X5/8X1/2	20	0	020	21.71
EP-663*	3/4X3/8	20	0	020	22.20
EP-664*	3/4X1/2	20	0	020	22.20

 $\dagger$  Dual Connection — Hose Socket Inlets and Outlets accept 1/2" irrigation hose inside, and have 3/4" MHT on the outside.

\* Item assembled when ordered — by providing either the EP-443 or EP-444 and one (1) or two (2) F-60 FHT Adapters with the applicable hose Socket size. Check with your servicing Regional Distribution Center for delivery lead time.

# Tow-Line Tee



Assembled as shown

TL-112	1X1X1/2	15	0	020	12.61	
TL-123	2X2X1/2	25	0	020	15.12	
Soc x Soc x Fipt						
TL-112-1	1X1X1/2	30	0	020	13.62	
TL-116-1	1-1/4X1-1/4X1/2	30	0	020	13.88	
TL-120-1	1-1/2X1-1/2X1/2	25	0	020	14.39	
TL-123-1	2X2X1/2	25	0	020	15.64	
NOTE: The Tow-Line Tee is used in conjunction with PVC Schedule 40 Pipe with solvent						

weld connection.

## **Hose Cross - with Legs**

#### Hose Socket Inlet x Hose Socket Outlet x IPS Riser Outlet

#### Shown without adapters

onour manual	010				
HC-443 <sup>†</sup>	1/2X3/8	60	0	020	9.08
HC-444 <sup>†</sup>	1/2X1/2	60	0	020	9.08
HC-543*	5/8X1/2X3/8	60	0	020	10.35
HC-544*	5/8X1/2X1/2	60	0	020	10.35
HC-553*	5/8X3/8	60	0	020	11.59
HC-554*	5/8X1/2	60	0	020	11.59
HC-653*	3/4X5/8X3/8	60	0	020	12.36
HC-654*	3/4X5/8X1/2	60	0	020	12.36
HC-663*	3/4X3/8	60	0	020	13.12
HC-664*	3/4X1/2	60	0	020	13.12

† Dual Connection — Hose Socket Inlets and Outlets accept 1/2" irrigation hose inside, and have 3/4" MHT on the outside.

\* Item assembled when ordered — by providing either the HC-443 or HC-444 and one (1) or two (2) F-60 FHT Adapters with the applicable hose Socket size. Check with your servicing Regional Distribution Center for delivery lead time.

servicing Regional Distribution Center for delivery lead time. NOTE: Hose Crosses are standard with 4" legs. 8" legs are available upon request. Add "-8" at the end of above Part Numbers for 8" legs (for example: HC-443-8). Contact your servicing Regional Distribution Center for pricing.

Part Number	Size	Std Pk	Mstr Ctn	Disc Code	Price Each
-------------	------	-----------	-------------	--------------	---------------

# Hose Cross - Less Legs

Hose Socket Inlet x Hose Socket Inlet x IPS Riser Outlet

Shown without adapted	ers				
HC-443-1 <sup>†</sup>	1/2X3/8	220	0	020	4.54
HC-444-1 <sup>†</sup>	1/2X1/2	200	0	020	4.54
HC-543-1*	5/8X1/2X3/8	60	0	020	6.28
HC-544-1*	5/8X1/2X1/2	60	0	020	6.28
HC-553-1*	5/8X3/8	50	0	020	8.32
HC-554-1*	5/8X1/2	50	0	020	8.32
HC-653-1*	3/4X5/8X3/8	60	0	020	8.59
HC-654-1*	3/4X5/8X1/2	60	0	020	8.59
HC-663-1*	3/4X3/8	60	0	020	9.08
HC-664-1*	3/4X1/2	60	0	020	9.08

 $\dagger$  Dual Connection — Hose Socket Inlets and Outlets accept 1/2" irrigation hose inside, and have 3/4" MHT on the outside.

\* Item assembled when ordered — by providing either the HC-443-1 or HC-444-1 and one (1) or two (2) F-60 FHT Adapters with the applicable hose Socket size. Check with your servicing Regional Distribution Center for delivery lead time.

#### Schedule 40 Fittings & Accessories Dri-Splice Wire Connectors



#### For use in electrical systems with 30v or less.

The Spears® Dri-Splice Seal designed into each wire hole enables you to stock one connector for all applications. The Dri-Splice Seal features an interference webbing which expands to accommodate #18 through #6 gauge wire sizes. In the event only two holes are used, the Dri-Splice Seal prevents sealant from leaking out through the third hole.



#### Dri-Splice Sealant For DS-100 and DS-150 (Approx 30 connections per 5 oz tube)

DS-250

(Approx. 30 connec	tions per 5 oz. tube)				
DS-300	AWG #18, #14, #12, #10	24	0	022	15.29

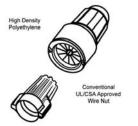
25

12500

901

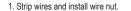
AWG #14, #12, #10, #8,

#6



DS-500 Dri-Splice Wire Connector Installation Information

WIRES WIRE NUT BODY

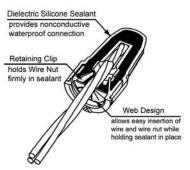


2. wire nut wings with arrows and insert fully into body.

	Dri-Splice Wire Connector General Information
Sealant:	DS-300 Sealant* (for DS-100 & DS-150) -MSDS available upon
	request.
	DS-400 & DS-450 Dielectric Silicone Sealant*-defined as an Article,
	per OSHA 29 CFR 1910, 1200, which does not require an MSDS.
	DS-500 Dielectric Silicone Sealant*-defined as an Article, per OSHA
	29 CFR 1910, 1200, which does not require an MSDS.
Shelf Life:	DS-300 (unopened tube)— One Year*
	DS-400 & DS-450 — Indefinite at 73°F (23°C)*
	DS-500— Indefinite at 73°F (23°C)*
Electrical Systems:	For use in electrical systems with 30v or less. UL Listing NOT required
	in most areas.
DS-100/DS-150 &	Plug— PVC
DS-400/DS-450	Body— PVC
Components:	Crimp Sleeve— UL and CSA Listed for 18 - 10 awg solid or stranded
	copper conductors.
DS-500 Components	s: Body— Polyethylene
	Wire Nut— Twist-On Spring Type - UI /CSA Listed for 22 - 10 awg

Wire Nut— Twist-On Spring Type - UL/CSA Listed for 22 - 10 awg solid or stranded copper wire.

\* Information developed and furnished by the Sealant Manufacturers. For additional information, please contact Spears<sup>®</sup> Technical Services Department.



#### DS-500 Dri-Splice Wire Connector For use in electrical systems with 30v or less.

Spears<sup>®</sup> NEW DS-500 Dri Splice Wire Connector is the fast, reliable and clean way of making positive, waterproof connections you can depend on. Simply twist Wire Nut on and insert into Dielectric Silicone Sealant Cartridge. The DS-500 is specially designed for irrigation systems and low voltage lighting, marine and security systems and suitable for direct burial.

Allows full assembly and check of connection prior to sealing

- Accepts wire combinations from 3 #22 to 3 #10 AWG solid or stranded copper wire
- Special "No-Mess" cartridge design fully encloses sealant
- Internal interlock prevents disengagement of wire nut from sealant cartridge

#### **Dri-Splice Wire Connectors**

Part Number	Size	Std Pk		Disc Code	Price Each		
Pre-Filled Dri-Splice Wire Connector with Wire Nut							
DS-500	3 AWG #22-#10	25	500	020	3.19		

.53